



# A4 LED 40K SQUARE

**1.1 Product Information:** 

Model Number		
SKU (if available)	A4/LED/40/SQ	
Type of Luminaire	LED Luminaires	
(for integral lamps, list base type and lamp type)		
Rated Voltage / Frequency	120Vac, 60 Hz	
Nominal Power	11W	
Rated Initial Lamp Lumen		
Declared CCT	4000K	
LED Manufacturer	N/A	
LED Model	N/A	
Sample Number	GZE161261-F3	
Luminaire Aperture (for downlights)		in.
Luminaire Length		mm
Luminaires Width		mm
Number of Units (modular products)	N/A	S
Photo		





# **1.2 Test Specifications:**

Date of Receipt	Dec.22,2016		
Date of Test	Dec.23,2016		
	1. Total Luminous Flux		
	2. Luminous Efficacy		
Test item	B. Correlated Color Temperature		
	. Color Rendering Index		
	5. Chromaticity Coordinate		
	6. Electrical Parameters		
	1. IES LM-79-2008 Electrical and Photometric Measurements of		
	Solid-State Lighting Products		
	2. ANSI C78.377-2008 Specifications for the Chromaticity of Solid		
Reference Standard	State Lighting Products		
	3. CIE 13.3-1995 Method of Measuring and Specifying Colour		
	Rendering Properties of Light Sources		
	4. CIE 15-2004 Technical Report Colorimetry		
	5. IESNA LM-16-93 Practical Guide to Colorimetry of Light Source		
	6. IESNA TM-16-05 Technical Memorandum on Light Emitting		
	Diode (LED) Sources and Systems		

### 1.3 Test Methods

#### 1) Chromaticity Measurement – Sphere-Spectroradiometer Method:

Chromaticity parameters were measured using an integrating sphere, a spectroradiometer and software. The ambient temperature condition inside the sphere was maintained at 25° C  $\pm$  1° C. The sample measurements were made using a spectroradiometer connected by a fiber optic cable and detector through the detector port of the integrating sphere. The sample was operated at 120 or rated Volts AC, 60Hz. It was stabilized before measurement was made. Chromaticity coordinates, correlated color temperature and color rendering index were calculated from the spectral power distribution taken at 5 nm intervals over the range of 380 to 780 nm.

#### 2) Electrical Measurements:

Electrical parameters were measured using power meters incorporated in goniophotometer or sphere-spectroradiometer system. The ambient temperature surrounding the sample was maintained at 25° C  $\pm$  1° C. The sample was operated at 120 or rated Volts AC, 60Hz. It was stabilized before measurement was made. Voltage, frequency, current, power, power factor and total harmonic distortion were measured by and read from the power meter.

## 2.1 Electrical, Photometric and Chromaticity Measurements

(Refer to Work Instruction QD25)

Test date	2016-12-23	Test Ambient:	25.2 ° C
<b>Test Orientation</b>	As intended	Stabilization Time (min)	90
Model Number	LRKT448W-4090		

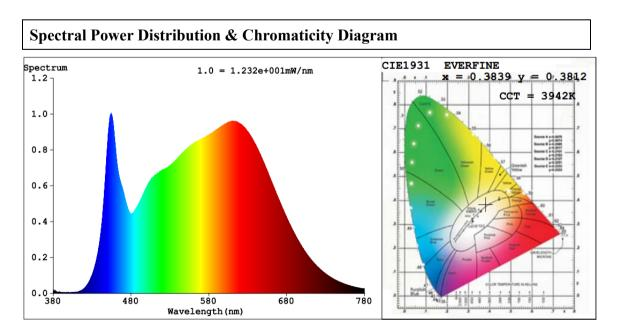
#### **Electrical Measurement:**

Sample No.	Voltage (Vac)	Frequency (Hz )	Current (A)	Power (W)	<b>Power Factor</b>
GZE161261- F3	120.0	60	0.0899	10.73	0.9943

#### **Chromaticity Measurement - Sphere-Spectroradiometer Method:**

Parameter	Result		
Test Voltage (V)	120.0		
Frequency (Hz)	60		
CCT (K)	3942		
Duv	0.0011		
Chromaticity (x, y)	x=0.3839 y=0.3812		
Chromaticity (u', v')	u'=0.2256 v'=0.5040		
Color Rendering Index (CRI)	92.7		
R9	61		
Total Luminous (lm)	722.4		
Luminous Efficacy (lm/W)	67.33		

Special Color Rendering Indices			
R1	93	R9	61
R2	98	R10	93
R3	98	R11	92
R4	91	R12	73
R5	92	R13	95
R6	95	R14	100
R7	92	R15	90
R8	83		



# 3. Test Equipment

Equipment ID	Equipment Name	Last Calibration Date	Next Calibration Date
ST-R-336	2 meter Integrating Sphere	2016-07-01	2017-06-30
ST-R-331	Spectral analysis system HAAS-2000	2016-07-01	2017-06-30
D204	Standard Lamp	2016-07-01	2017-06-30
PF2010	Power Meter for Integrating Sphere	2016-07-01	2017-06-30
Uncertainty:			
Photometric Measurement (Sphere):1.74%			
Chromaticity Measurement(Sphere):14.3K			